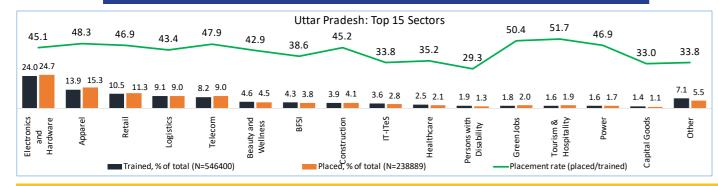


MARKET ANALYTICS

PMKVY 2.0 – STT PROGRAM ANALYTICS: SECTORAL DISTRIBUTION OF TRAININGS ACROSS STATES



- The chart illustrates sectoral distribution of trainings under PMKVY 2.0 STT (data as on 3rd Feb 2020) in Uttar Pradesh. This is part of an analysis done for top 10 states on candidate profiles and sectoral distribution of trainings.
- UP has the highest number of trained and placed candidates- 16.25% of total training and 15.59% of total placement.
- Electronics and Hardware alone accounts for close to one-fourth of trainings in the state, followed by Apparel, Retail and Logistics.
- Among the top 15 sectors, eight sectors (E&H, Apparel, Retail, Telecom, Construction, Green Jobs, Tourism & Hospitality and Power) have higher share among total placed than among total trained.
- Placement rate (placed/trained) in UP is 43.7%, nearly two percentage points lower than the all-India rate (45.6%).
- Among the top 15 sectors, six sectors (Apparel, Retail, Telecom, Green Jobs, Tourism and Hospitality and Power) have higher placement rate than the all-India rate.

KEY HIGHLIGHTS

- NSDC is collaborating with British Asian Trust to introduce a first-of-its-kind Skill India Impact Bond. The Skill Impact Bond is an innovative outcomes-based financing instrument which will catalyze the entry of impact investors and private sector outcome funders into the vocational training space.
- NSDC organized a webinar on "Opportunities for Japan to work with high skilled IT professionals from India" to understand the demand for IT professionals in Japan and value proposition that India offers as a strategic partner. It was conducted in collaboration with Kawasaki NEDO Innovation Center from Japan and the speakers included experts from Japanese IT organizations.
- NSDC and BetterPlace have collaborated for linking courses (both QP aligned and non QP aligned) on BetterPlace's eLearning android application with eSkill India portal.
- NSDC has partnered with IBM's Open P-TECH platform to provide Indian youth access to digital learning in emerging technologies and workplace skills through eSkill India portal.
- In partnership with Microsoft, NSDC co-hosted 9 webinars on various MS office products. 10,000+ participants have benefited through the webinars.
- Webinars were conducted on 'Enabling Trainers on Leveraging Digital Skilling Tools' and 'Digital Skilling and Learning Methods' which were attended by 2,750+ participants.

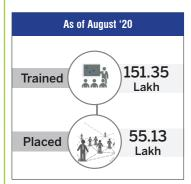
AUGUST2020

MONTHLY DASHBOARD

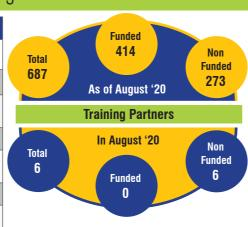


2.6 CRORE TRAINED* OVER LAST 10 YEARS

TRAININGS UNDER NSDC PARTNERSHIPS



Key Proposals approved in August '20		
Training Partner	Location	Approved Funding (In ₹Cr.)
Creative Brains Educational and Welfare Society	Maharashtra	Non Funding
Clove Dental Academy, a brand name of Star Dental Centre Private Limited	Madhya Pradesh	Non Funding
Evergreen Education Trust	New Delhi	Non Funding
The Institution of Civil Engineers Society	Jammu & Kashmir	Non Funding
Sri Gnana Ganapathy Foundation	Haryana	Non Funding
Creative Brains Educational and Welfare Society	Tamil Nadu	Non Funding



LOAN STATUS (NON SCHEME, PMKK & TP FIRST#)

As of August '20				
	Non Scheme	PMKK	TP First	Total
Sanctioned	₹1,788.78 Cr	₹244.60 Cr	₹40.20 Cr	₹2,073.58 Cr
Disbursed	₹1,220.73 Cr	₹243.19 Cr	₹40.20 Cr	₹1,504.12 Cr
Outstanding	₹750.83 Cr	₹157.07 Cr	₹39.90 Cr	₹947.8 Cr

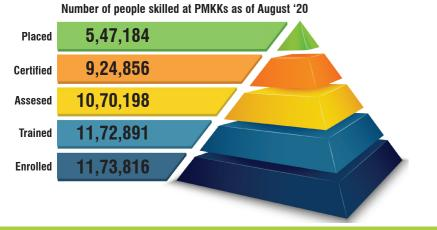
In August '20				
	Non Scheme	PMKK	TP First	Total
Sanctioned	₹0.00 Cr	₹0.00 Cr	₹0.00 Cr	₹0.00 Cr
Disbursed	₹1.11 Cr	₹0.00 Cr	₹0.00 Cr	₹1.11 Cr
Outstanding	₹750.83 Cr	₹157.07 Cr	₹39.90 Cr	₹947.80 Cr

[#]TP First is a short-term line of credit extended to funded training partners to help them tide over liquidity requirements arising during the ongoing lockdown amidst Covid-19 pandemic

PRADHAN MANTRI KAUSHAL VIKAS YOJANA (PMKVY 2.0)

Number of people skilled*				
Parameter	As of August '20			
Faidilletei	Short-Term Training (STT)	Recognition of Prior Learning (RPL)	Special Projects	
Target Allocated	44,67,397	84,01,327	3,48,082	
Total Trained	34,60,514	52,04,544	1,71,193	
Total Certified	28,21,037	29,32,346	1,19,587	
Reported Placed	15,70,449	NA	57,194	

PRADHAN MANTRI KAUSHAL KENDRA (PMKK)







PRADHAN MANTRI KAUSHAL VIKAS YOJANA (PMKVY 2.0) - DISBURSEMENT



^{*}Includes persons oriented under PMKVY 2.0 - RPL

Note - Due to the nationwide lockdown, training operations at physical centres were put on hold. Therefore, numbers pertaining to the same were not reported for April to August. The total trained numbers on this page reflect the same level as reported in March 2020. Additionally, the data reported under Skill India Portal (SIP) during April to August 2020 are being processed. Dashboards for

AATMANIRBHAR SKILLED EMPLOYEE EMPLOYER MAPPING (ASEEM)

	As of August '20	
Total Demand	3,02,164	
Top 5 Sectors w.r.t Demand	Logistics, Healthcare, Retail, BFSI and Construction	
Top 5 Job Roles w.r.t Demand	Courier Delivery Executive, Emergency Medical Technicia Retail Sales Associates, Accounts Executive, Housekeepi Attendant	
Top 5 States w.r.t Demand	Karnataka, Delhi, Haryana, Maharashtra, Tamil Nadu	
A total of 2.10.443 jobs were offered through ASEEM		


TRAINING OF TRAINIFRS AND ASSESSORS

THAINING OF THAINLING AND AGGLOGOUNG		
As of August '20 In August '2		In August '20
Trainers Certification	48,028	343
Assessors Certification	27,310	234

EDUCATION INITIATIVES

	As of August '20	
Total schools covered	10,770 across 31 States & UTs under Vocationalization of School Education, MHRD (out of 11,434 schools approved by MHRD)	
Total assessments	16,35,000 +	
Courses offered	73 Qualification Packs (NSQF level 2 to 4)	
NSDC-approved Training Partners involved	58	

STANDARDS



APPRENTICESHIP As of August '20 In August '20 Total apprentices 1,26,101 8,491 engaged No. of establishments 3.394 engaging apprentices **Total Opportunities** 1,83,329 (Vacancies generated)

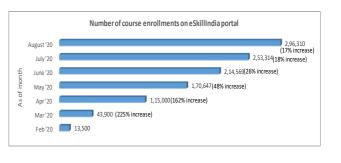
LEARNING RESOURCES AND TECHNOLOGY

eSkill India

600 + courses catalogued across 30 Knowledge Partners. 149 of these courses are linked to 61 QPs.

2.1 lakh+ registered users

2.9 lakh + course enrollments



Total 935 Participant Handbooks covering 563 unique QPs

Total 172 Facilitator Guides

INTERNATIONAL PROGRAMMES

INDIA JAPAN, TECHNICAL INTERN TRAINING PROGRAMME (TITP)



Sending Organizations



under training

Top 5 placement job categories: 1. Automobile repair and maintenance, 2. Care-worker, 3. Electronic equipment assembling, 4. Machine Maintenance, 5. Factory sheet metal work / Welding.

SKILLED WORKERS ARRIVAL DATABASE FOR **EMPLOYMENT SUPPORT (SWADES)** As of August '20

Total Registrations for 28,881 **SWADES Skill Card** UAE, Oman, Qatar, Saudi Arabia, Top Countries Kuwait Construction, Oil & Gas, Tourism & Hospitality, Automotive, Top Sectors Management, Entrepreneurship & Professional Kerala, Tamil Nadu, Maharashtra, Top Receiving Indian Uttar Pradesh, Karnataka States

(IISC) Network As of August '20 Total Members 93 Total IISCs 506 Coverage:

India International Skill Centre

No. of Districts - 234 No. of Job Roles - 304 No. of Sectors - 33

Top 50 International Migrating Districts - 68% coverage